

Metropolitan Water Reclamation District of Greater Chicago

MONITORING AND RESEARCH DEPARTMENT

REPORT NO. 11-27

MONTHLY CONTROLLED SOLIDS

DISTRIBUTION REPORT

MARCH 2011

MAY 2011



BOARD OF COMMISSIONERS Terrence J. O'Brien President Barbara J. McGowan Vice President Cynthia M. Santos Chairman of Finance Michael A. Alvarez Frank Avila Patricia Horton Kathleen Therese Meany Debra Shore Mariyana T. Spyropoulos

Metropolitan Water Reclamation District of Greater Chicago

100 East Erie Street Chicago, Illinois 60611-3154

f: 312.751.5194 312.751.5190

Thomas C. Granato, Ph.D. Acting Director of Monitoring and Research thomas.granato@mwrd.org

May 18, 2011

Mr. S. Alan Keller, P.E. Manager, Permit Section Illinois Environmental Protection Agency 1021 North Grand Avenue East P.O. Box 19276 Springfield, IL 62794-9276

Dear Mr. Keller:

Subject: Metropolitan Water Reclamation District of Greater Chicago – Controlled Solids Distribution Program Illinois Environmental Protection Agency Permit No. 2010-SC-0200, March 2011

This letter transmits information and data for the Metropolitan Water Reclamation District of Greater Chicago - Controlled Solids Distribution Program for March 2011, as required by Illinois Environmental Protection Agency Permit No. 2010-SC-0200.

Sludge flow schematic diagrams for solids processed during March 2011 are shown in <u>Figure 1</u>-John E. Egan Water Reclamation Plant (WRP), <u>Figure 2</u> - Calumet WRP, and <u>Figure 3</u> - Stickney WRP.

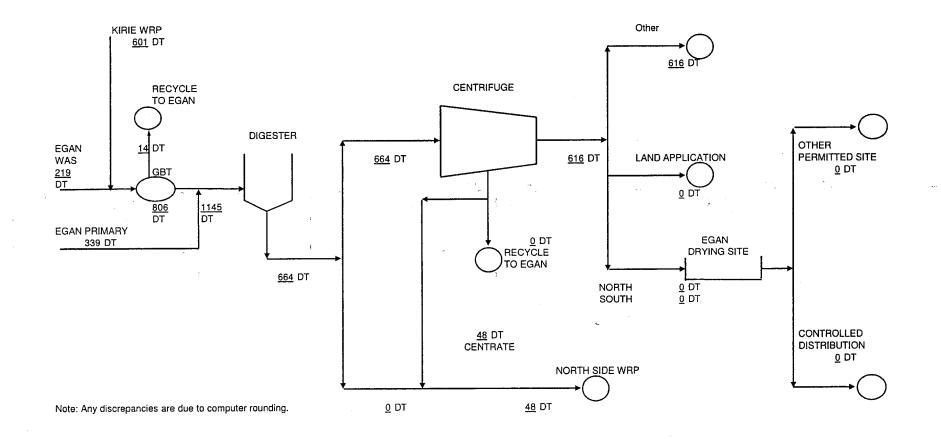
Biosolids were not distributed under the Controlled Solids Distribution Program to any site in March.

Very truly yours,

Thomas C. Granato, Ph.D. Acting Director Monitoring and Research

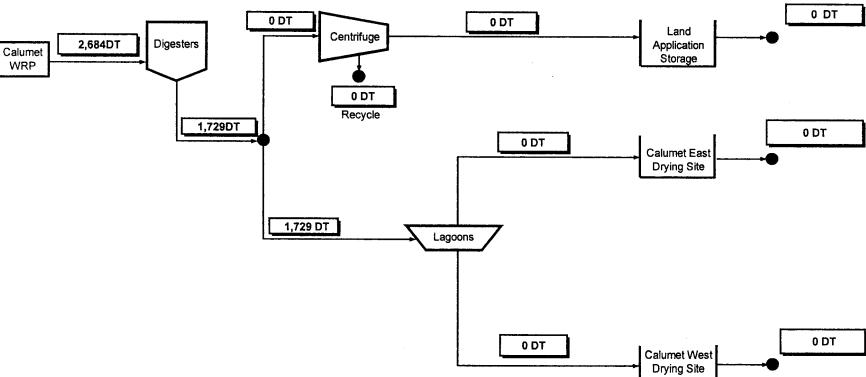
TCG:OO:cm Attachments cc: V. Aistars (USEPA) R. Sulski (IEPA) K. Kits C. O'Connor Solids Diagram

J.E. EGAN WRP SOLIDS DISTRIBUTION- March-11 FIGURE 1



CALUMET WRP SOLIDS DISTRIBUTION - March 2011

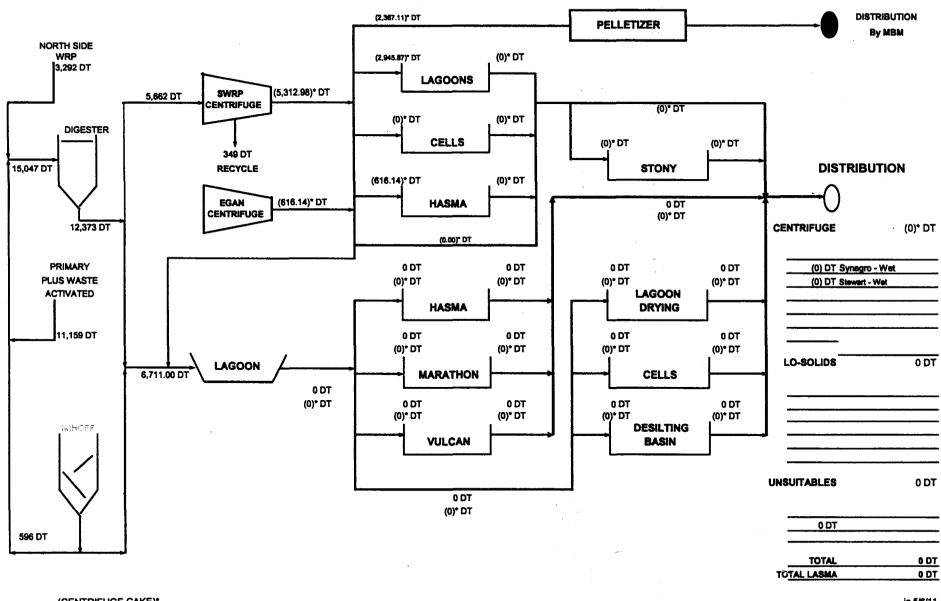
28 DT Stickney WRP 4DT Digesters 0 DT Land Application Storage



4

Lemont WRP

STICKNEY WATER RECLAMATION PLANT SOLIDS DISTRIBUTION FOR MARCH 2011 **FIGURE 3**



(CENTRIFUGE CAKE)*

jg 5/6/11