

Metropolitan Water Reclamation District of Greater Chicago

MONITORING AND RESEARCH DEPARTMENT

REPORT NO. 11-05

MONTHLY CONTROLLED SOLIDS

DISTRIBUTION REPORT

DECEMBER 2010

FEBRUARY 2011



BOARD OF COMMISSIONERS Terrence J. O'Brien President Barbara J. McGowan Vice President Cynthia M. Santos Chairman of Finance Michael A. Alvarez Frank Avila Patricia Horton Kathleen Therese Meany Debra Shore Mariyana T. Spyropoulos

Metropolitan Water Reclamation District of Greater Chicago

100 East Erie Street Chicago, Illinois 60611-3154

f: 312.751.5194 312.751.5190

Thomas C. Granato, Ph.D. Acting Director of Monitoring and Research thomas.granato@mwrd.org

February 17, 2011

Mr. S. Alan Keller, P.E. Manager, Permit Section Illinois Environmental Protection Agency 1021 North Grand Avenue East P.O. Box 19276 Springfield, IL 62794-9276

Dear Mr. Keller:

Subject: Metropolitan Water Reclamation District of Greater Chicago – Controlled Solids Distribution Program Illinois Environmental Protection Agency Permit No. 2010-SC-0200, December 2010

This letter transmits information and data for the Metropolitan Water Reclamation District of Greater Chicago - Controlled Solids Distribution Program for December 2010, as required by Illinois Environmental Protection Agency Permit No. 2010-SC-0200.

Sludge flow schematic diagrams for solids processed during December 2010 are shown in <u>Figure 1</u> - John E. Egan Water Reclamation Plant (WRP), <u>Figure 2</u> - Calumet WRP, and <u>Figure 3</u> - Stickney WRP.

Biosolids were not distributed under the Controlled Solids Distribution Program to any site in December.

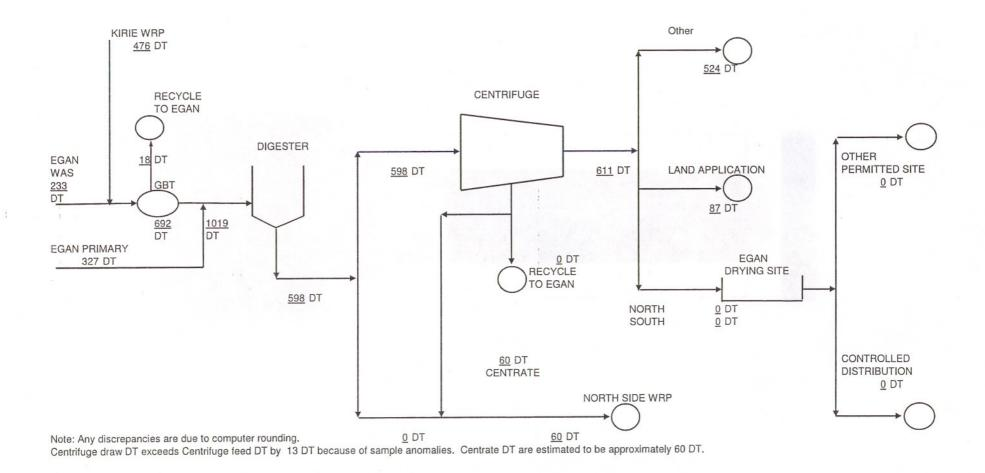
Very truly yours,

Thomas C. Granato Acting Director Monitoring and Research

TCG:OO:cm Attachments cc: Aistars (USEPA) Sulski (IEPA) Kits O'Connor

J.E. EGAN WRP SOLIDS DISTRIBUTION-FIGURE 1

December-10



Solids Diagram

CALUMET WRP SOLIDS DISTRIBUTION - December 2010

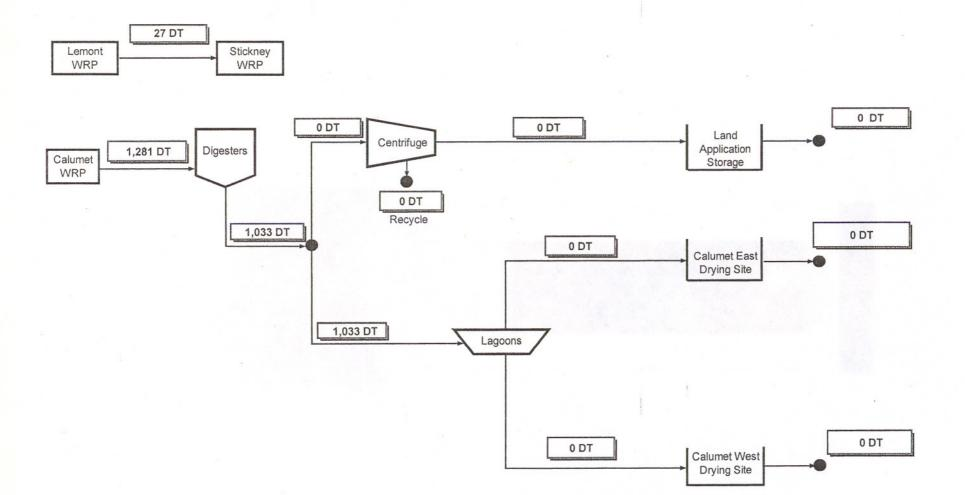
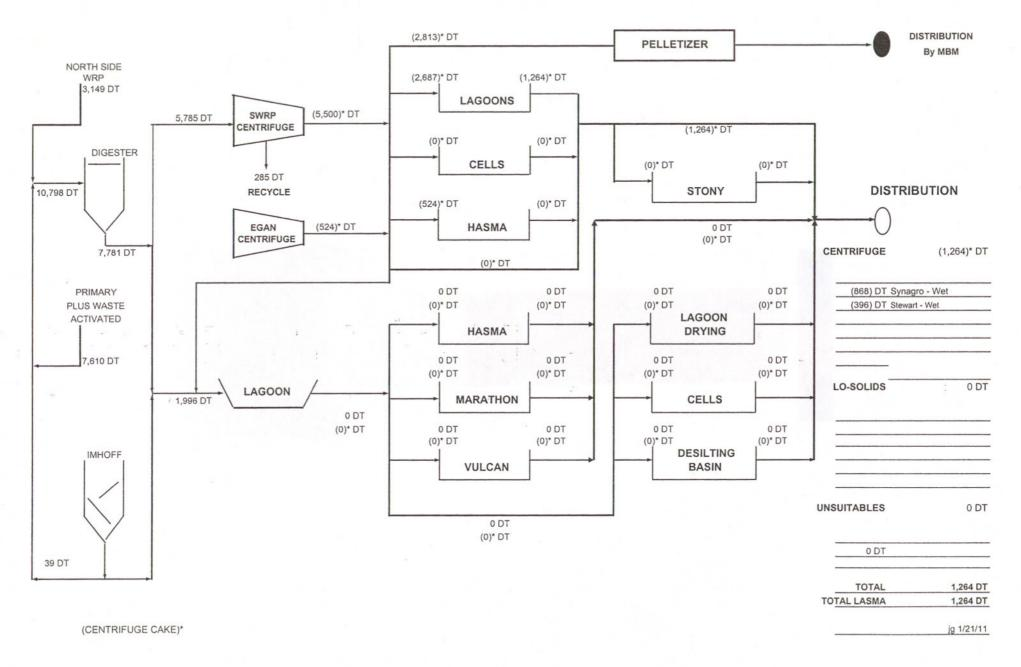


Figure 2

STICKNEY WATER RECLAMATION PLANT SOLIDS DISTRIBUTION FOR DECEMBER 2010 FIGURE 3



Y:\Controlled Solids tables & diagrams\2010\2010 draft\October\2010 EPA Flow Diagram