

Metropolitan Water Reclamation District of Greater Chicago

MONITORING AND RESEARCH DEPARTMENT

REPORT NO. 10-02

MONTHLY CONTROLLED SOLIDS

DISTRIBUTION REPORT

SEPTEMBER 2009

JANUARY 2010

Protecting Our Water Environment



Metropolitan Water Reclamation District of Greater Chicago100 East Erie StreetChicago, Illinois 60611-3154312.751.5190

Board of Commissioners Terrence J. O'Brien *President* Kathleen Therese Meany *Vice President* Gloria Alitto Majewski *Chairman of Finance* Frank Avila Patricia Horton Barbara J. McGowan Cynthia M. Santos Debra Shore Mariyana T. Spyropoulos

Louis Kollias, P.E., BCEE Director of Monitoring and Research Iouis.kollias@mwrd.org

January 4, 2010

Mr. S. Alan Keller, P.E. Manager, Permit Section Illinois Environmental Protection Agency 1021 North Grand Avenue East P.O. Box 19276 Springfield, IL 62794-9276

Dear Mr. Keller:

Subject: Metropolitan Water Reclamation District of Greater Chicago – Controlled Solids Distribution Program Illinois Environmental Protection Agency Permit No. 2005-SC-3793, September 2009

This letter transmits information and data for the Metropolitan Water Reclamation District of Greater Chicago - Controlled Solids Distribution Program for September 2009, as required by Illinois Environmental Protection Agency Permit No. 2005-SC-3793

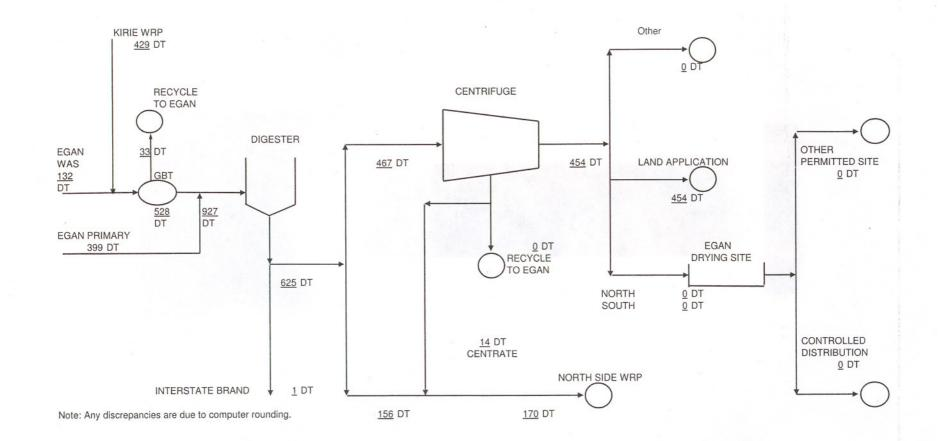
Sludge flow schematic diagrams for solids processed during September 2009 are shown in <u>Figure 1</u> - John E. Egan Water Reclamation Plant (WRP), <u>Figure 2</u> - Calumet WRP, and <u>Figure 3</u> - Stickney WRP.

Biosolids were distributed to thirteen sites in September. The user information report for those sites are presented in <u>Table 1</u>, and the analyses of composited biosolids delivered to those sites are presented in <u>Tables 2 - 14</u>.

Very truly yours,

Louis Kollias Director Monitoring and Research

LK:KK:kq Attachments cc: Aistars (USEPA) Sulski (IEPA) Sobanski O'Connor/Cox J.E. EGAN WRP SOLIDS DISTRIBUTION-FIGURE 1



Solids Diagram

September-09

CALUMET WRP SOLIDS DISTRIBUTION - September 2009

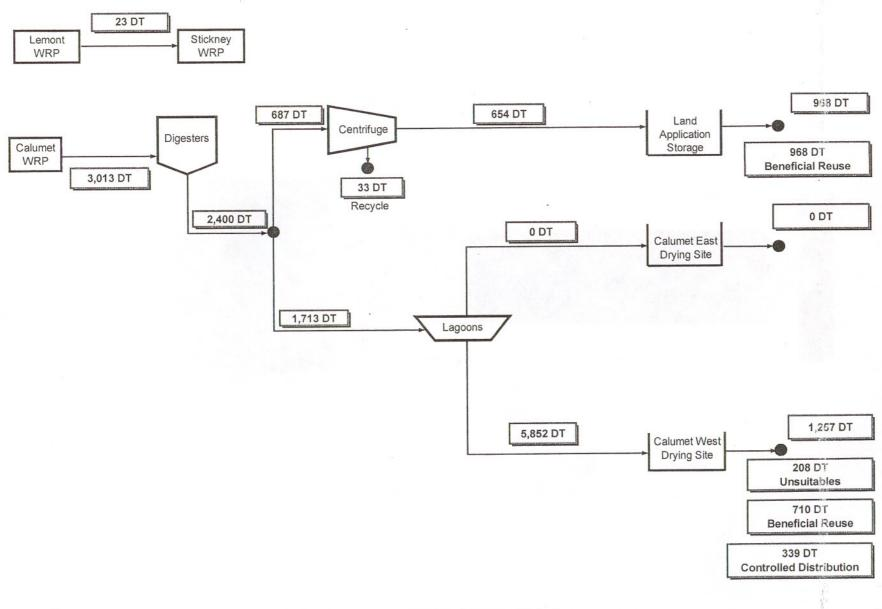
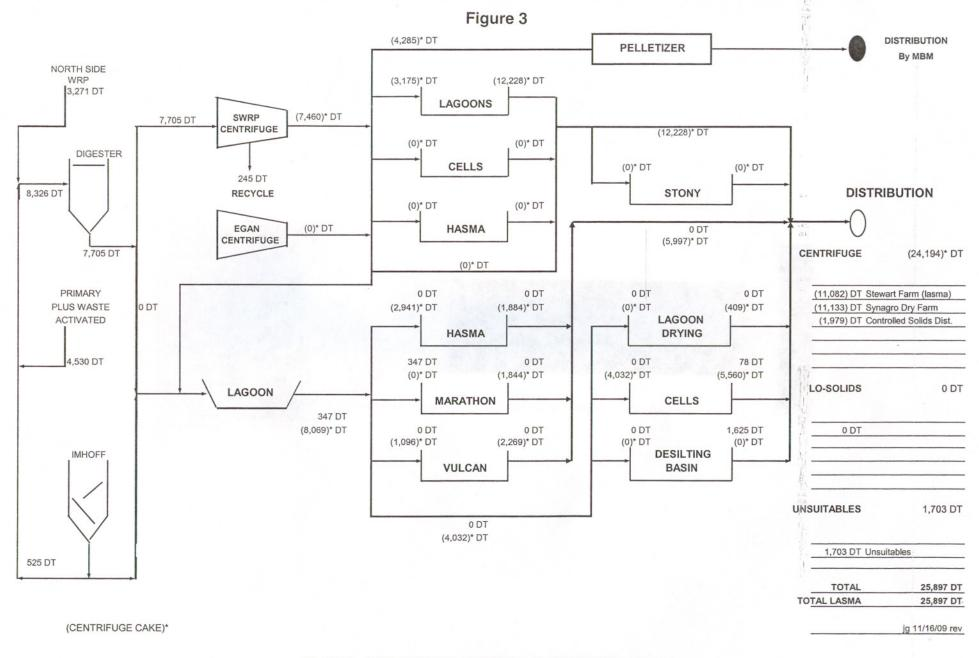


Figure 2

SEPTEMBER2009EPA.xls

STICKNEY WATER RECLAMATION PLANT SOLIDS DISTRIBUTION FOR SEPTEMBER 2009



\\Eagle\Stickney\M&O\LASMA\JSG Files\2009 EPA Rpt. - Monthly\2009 EPA Flow Diagram.xls

TABLE 1: CONTROLLED SOLIDS DISTRIBUTION PROGRAM USER INFORMATION REPORTFOR AGITATION-DRIED, ANAEROBICALLY-DIGESTED SOLIDS

				Quantity	(dry tons)		Ар	olication	
		a.		2009	2009	_	Area	Rate	
No	Name and Address of User	Source	Dates	September	Cumulativ	e Biosolids Use	(acres)	(tons/acre)	Analysis
1.	Cinder Ridge 24801 Lakepoint Dr. Wilmington, IL 60481	Calumet WRP ¹ - West drying area	16, 17, 18	159.3	159.3	Topdressing as fertilizer for turf growth on golf course	12.0	13.3	Table 2
2.	Turf Care Landscaping, Inc. 8126 S. Hoyne Ave. Chicago, IL 60628	Calumet WRP - West drying area	16, 17	179.8	179.8	Biosolids amended soil to cover burlapped roots of trees	2.0	89.9	Table 3
3.	Jane Adams Middle School 905 Lily Cache Ln. Bolingbrook, IL 60440	Stickney WRP - HASMA drying area	5	374.7	374.7	Soil amendment and nutrient source for turf	5.0	74.9	Table 4
4.	Lombard Park District 227 W. Parkside Ave. Lombard, IL 60148	Stickney WRP - HASMA drying area	9	149.2	149.2	Topdressing as fertilizer for turf growth on soccer fields and other parks	8.0	18.6	Table 5
5.	Heritage Bluffs Golf Course 24355 W. Bluff Rd. Channahon, IL 60410	Stickney WRP - HASMA drying area	10	31.9	31.9	Topdressing as fertilizer for turf growth on golf course	2.5	12.8	Table 6
6.	Summit Park District 5700 S. Archer Ave. Summit, IL 60501	Stickney WRP - HASMA drying area	10	102	102	Topdressing as fertilizer for turf growth on established athletic fields	8.0	12.8	Table 7
7.	River Forest Park District Priory Park 7354 Division St. River Forest, IL 60305	Stickney WRP - HASMA drying area	10	29.0	29.0	Topdressing as fertilizer for turf growth on established athletic fields	4.0	7.2	Table 8

TABLE 1 (Continued): CONTROLLED SOLIDS DISTRIBUTION PROGRAM USER INFORMATION REPORT FOR AGITATION-DRIED, ANAEROBICALLY-DIGESTED SOLIDS

				Quantity	(dry tons)		Ар	olication	
ŊŢ		0		2009	2009	— —	Area	Rate	A 1 .
No.	. Name and Address of User	Source	Dates	September	Cumulativ	e Biosolids Use	(acres)	(tons/acre)	Analysis
8.	August Lukso Farm 22807 S. 80th Ave. Frankfort, IL 60423	Stickney WRP - HASMA drying area	11	17.2	17.2	Fertilizer for turf growth on farm landscaping	3.0	5.7	Table 9
9.	Frankfort Park District Commissioners Park - 80 th Ave. & Laraway Rd. Main Park - 400 W. Nebraska Ave. Grand Prairie Park - Nebraska & Elsner Rds. Lakeview Estates Park - Madeline & 80 th Avenues Frankfort, IL 60423	Stickney WRP - HASMA drying area	9, 10, 11	493	493	Topdressing as fertilizer for turf growth on recreational fields	50.0	9.9	Table 10
10.	Maywood Prairie Path Project I 1 st , 11 th and 17 th Avenues Maywood, IL 60153	Stickney WRP - LASMA drying area	15, 17	44.8	44.8	Soil amendment to establish turf/landscape plants	0.2	224.0	Table 11
11.	Chicago Highlands Golf Club 22 nd and 31 st Streets Westchester, IL 60154	Stickney WRP - HASMA & LASMA drying areas	10, 11, 15 24	, 422	422	Soil amendment to establish new turf growth in rough areas	6.0	54.8	Table 12
12.	Midlothian Park District Howie Minas Field 144 St. and Homan Ave. Midlothian, IL 60445	Stickney WRP - LASMA drying area	28, 30	26.6	26.6	Topdressing as fertilizer for turf growth on baseball fields	3.0	8.9	Table 13

TABLE 1 (Continued): CONTROLLED SOLIDS DISTRIBUTION PROGRAM USER INFORMATION REPORT FOR AGITATION-DRIED, ANAEROBICALLY-DIGESTED SOLIDS

				Quantity	y (dry tons)		Apj	olication	
No	Name and Address of User	Source	Dates	2009 September	2009 Cumulativ		Area (acres)	Rate (tons/acre)	Analysis
13.	Greener Gardens Sod Farm 9841 W. Dralle Rd. Frankfort, IL 60423	Stickney WRP - LASMA drying area	30	289	289	Nutrient source for sod farm	20.0	14.4	Table 14

¹WRP – Water Reclamation Plant.

TABLE 2: ANALYSIS¹ OF DIGESTED BIOSOLIDS APPLIED TO LAND AT CINDER RIDGE, 24801 LAKE POINT DR., WILMINGTON, IL, FROM THE CALUMET WATER RECLAMATION PLANT WEST DRYING AREA DURING SEPTEMBER 2009

Constituent	Units	Concentration
рН		6.6
Total Solids	%	84.5
Total Volatile Solids	"	41.0
Volatile Acids as Acetic Acid	mg/dry kg	9
Total Kjeldahl-N	"	26,031
NH ₃ -N	"	1,011
Total P	"	16,649
К	"	2,713
Cd	"	6.7
Cr	"	91
Cu	"	491
Pb	"	116
Hg	"	1.18
Mo	"	15.5
As	"	9.3
Mn	"	1,020
Ni	"	40.3
Se	"	6.4
Zn	"	1,117

TABLE 3: ANALYSIS¹ OF DIGESTED BIOSOLIDS APPLIED TO LAND AT TURF CARE LANDSCAPING, INC., 8126 S. HOYNE AVE., CHICAGO, IL, FROM THE CALUMET WATER RECLAMATION PLANT WEST DRYING AREA DURING SEPTEMBER 2009

Constituent	Units	Concentration
рН		6.6
Total Solids	%	84.5
Total Volatile Solids	"	41.0
Volatile Acids as Acetic Acid	mg/dry kg	9
Total Kjeldahl-N	"	26,031
NH ₃ -N	"	1,011
Total P	"	16,649
К	"	2,713
Cd	"	6.7
Cr	"	91
Cu	"	491
Pb	"	116
Hg	"	1.18
Mo	"	15.5
As	"	9.3
Mn	"	1,020
Ni	"	40.3
Se	"	6.4
Zn	"	1,117

TABLE 4: ANALYSIS¹ OF DIGESTED BIOSOLIDS APPLIED TO LAND AT JANE ADAMS MIDDLE SCHOOL, 905 LILY CACHE LN., BOLINGBROOK, IL, FROM THE STICKNEY WATER RECLAMATION PLANT HASMA DRYING AREA DURING SEPTEMBER 2009

Constituent	Units	Concentration
рН		6.1
Total Solids	%	62.8
Total Volatile Solids	"	37.7
Volatile Acids as Acetic Acid	mg/dry kg	573
Total Kjeldahl-N	"	21,127
NH ₃ -N	"	1,794
Total P	"	18,672
К	"	2,536
Cd	"	3.8
Cr	"	165
Cu	"	441
	"	122
Pb		132 1.35
Hg Mo	"	1.55
As	"	<10.0
AS		<10.0
Mn	"	543
Ni	"	46.3
Se	"	<8.0
Zn	"	955

TABLE 5: ANALYSIS¹ OF DIGESTED BIOSOLIDS APPLIED TO LAND AT THE LOMBARD PARK DISTRICT, 227 W. PARKSIDE AVE., LOMBARD, IL, FROM THE STICKNEY WATER RECLAMATION PLANT HASMA DRYING AREA DURING SEPTEMBER 2009

Constituent	Units	Concentration
pH		6.4
Total Solids	%	71.4
Total Volatile Solids	"	36.2
Volatile Acids as Acetic Acid	mg/dry kg	345
Total Kjeldahl-N	"	27,086
NH ₃ -N	"	1,337
Total P	"	24,337
К	"	2,209
Cd	"	3.6
Cr	"	156
Cu	"	423
Pb	"	125
Hg	"	1.29
Mo	"	10.4
As	"	<10.0
Mn	"	536
Ni	"	43.0
Se	"	<8.0
Zn	"	917

TABLE 5: ANALYSIS¹ OF DIGESTED BIOSOLIDS APPLIED TO LAND AT THE LOMBARD PARK DISTRICT, 227 W. PARKSIDE AVE., LOMBARD, IL, FROM THE STICKNEY WATER RECLAMATION PLANT HASMA DRYING AREA DURING SEPTEMBER 2009

Constituent	Units	Concentration
рН		6.4
Total Solids	%	71.4
Total Volatile Solids	"	36.2
Volatile Acids as Acetic Acid	mg/dry kg	345
Total Kjeldahl-N	"	27,086
NH ₃ -N	"	1,337
Total P	11	24,337
К	"	2,209
Cd	"	3.6
Cr	"	156
Cu	11	423
Pb	"	125
Hg	"	1.29
Mo	"	10.4
As	"	<10.0
Mn	"	536
Ni	"	43.0
Se	"	<8.0
Zn	"	917

TABLE 6: ANALYSIS¹ OF DIGESTED BIOSOLIDS APPLIED TO LAND AT HERITAGE BLUFFS GOLF COURSE, 24355 W. BLUFF RD., CHANNAHON, IL, FROM THE STICKNEY WATER RECLAMATION PLANT HASMA DRYING AREA DURING SEPTEMBER 2009

Constituent	Units	Concentration
рН		6.4
Total Solids	%	77.3
Total Volatile Solids	"	39.7
Volatile Acids as Acetic Acid	mg/dry kg	248
Total Kjeldahl-N	"	17,183
NH ₃ -N	"	1,883
Total P	"	18,335
К	"	2,135
Cd	"	3.8
Cr	"	157
Cu	"	429
Pb	"	125
Hg	"	1.10
Mo	"	10.7
As	"	<10.0
Mn	"	533
Ni	"	42.8
Se	"	<8.0
Zn	"	920

TABLE 7: ANALYSIS¹ OF DIGESTED BIOSOLIDS APPLIED TO LAND AT THE SUMMIT PARK DISTRICT, 5700 S. ARCHER AVE., SUMMIT, IL, FROM THE STICKNEY WATER RECLAMATION PLANT HASMA DRYING AREA DURING SEPTEMBER 2009

Constituent	Units	Concentration
рН		6.4
Total Solids	%	77.3
Total Volatile Solids	"	39.7
Volatile Acids as Acetic Acid	mg/dry kg	248
Total Kjeldahl-N	"	17,183
NH ₃ -N	"	1,883
Total P	"	18,335
К	"	2,135
Cd	"	3.8
Cr	"	157
Cu	"	429
Pb	"	125
Hg	"	1.10
Mo	"	10.7
As	"	<10.0
Mn	"	533
Ni	"	42.8
Se	"	<8.0
Zn	"	920

TABLE 8: ANALYSIS¹ OF DIGESTED BIOSOLIDS APPLIED TO LAND AT THE RIVER FOREST PARK DISTRICT, PRIORY PARK, RIVER FOREST, IL, FROM THE STICKNEY WATER RECLAMATION PLANT HASMA DRYING AREA DURING SEPTEMBER 2009

Constituent	Units	Concentration
pH		6.4
Total Solids	%	76.1
Total Volatile Solids	"	39.6
Volatile Acids as Acetic Acid	mg/dry kg	279
Total Kjeldahl-N	"	21,883
NH ₃ -N	"	2,219
Total P	"	25,020
К	"	1,997
Cd	"	3.7
Cr	"	155
Cu	"	419
Pb	"	122
Hg	"	1.19
Mo	"	10.4
As	"	<10.0
Mn	"	541
Ni	"	41.6
Se	"	<8.0
Zn	"	909

TABLE 9: ANALYSIS¹ OF DIGESTED BIOSOLIDS APPLIED TO LAND AT AUGUST LUKSO FARM, 22807 S. 80th AVE., FRANKFORT, IL, FROM THE STICKNEY WATER RECLAMATION PLANT HASMA DRYING AREA DURING SEPTEMBER 2009

Constituent	Units	Concentration
рН		6.4
Total Solids	%	78.5
Total Volatile Solids	"	39.8
Volatile Acids as Acetic Acid	mg/dry kg	217
Total Kjeldahl-N	"	12,482
NH ₃ -N	"	1,548
Total P	"	11,649
К	"	2,273
Cd	"	4.0
Cr	"	159
Cu	"	439
Pb	"	127
Hg	"	1.01
Mo	"	11.1
As	"	<10.0
Mn	"	526
Ni	"	44.0
Se	"	<8.0
Zn	"	931

TABLE 10: ANALYSIS¹ OF DIGESTED BIOSOLIDS APPLIED TO LAND AT THE FRANKFORT PARK DISTRICT, COMMISSIONERS, MAIN, GRAND PRAIRIE, AND LAKEVIEW ESTATES PARKS, FRANKFORT, IL, FROM THE STICKNEY WATER RECLAMATION PLANT HASMA DRYING AREA DURING SEPTEMBER 2009

Constituent	Units	Concentration
рН		6.4
Total Solids	%	75.3
Total Volatile Solids	"	38.6
Volatile Acids as Acetic Acid	mg/dry kg	280
Total Kjeldahl-N	"	20,484
NH ₃ -N	"	1,701
Total P	"	20,335
К		2,160
Cd	"	3.8
Cr	"	157
Cu	"	427
Pb	"	125
Hg	"	1.16
Mo	"	10.6
As	"	<10.0
Mn	"	534
Ni	"	10.6
Se	"	<8.0
Zn	"	919

TABLE 11: ANALYSIS¹ OF DIGESTED BIOSOLIDS APPLIED TO LAND AT THE MAYWOOD PRAIRIE PATH PROJECT I, 1st, 11th & 17th AVENUES, MAYWOOD, IL, FROM THE STICKNEY WATER RECLAMATION PLANT HASMA DRYING AREA DURING SEPTEMBER 2009

Constituent	Units	Concentration
рН		6.5
Total Solids	%	83.4
Total Volatile Solids	"	34.6
Volatile Acids as Acetic Acid	mg/dry kg	125
Total Kjeldahl-N	"	26,336
NH ₃ -N	"	2,136
Total P	"	24,906
К	"	3,673
Cd	"	4.2
Cr	"	169
Cu	"	473
Рb	"	132
Hg	"	1.35
Mo	"	14.9
As	"	<10.0
Mn	"	493
Ni	"	49.1
Se	"	<8.0
Zn	"	954

TABLE 12: ANALYSIS¹ OF DIGESTED BIOSOLIDS APPLIED TO LAND AT CHICAGO HIGHLANDS GOLF CLUB, 22ND AND 31ST STREETS, WESTCHESTER, IL, FROM THE STICKNEY WATER RECLAMATION PLANT HASMA & LASMA DRYING AREAS DURING SEPTEMBER 2009

Constituent	Units	Concentration
рН		6.7
Total Solids	%	79.7
Total Volatile Solids	"	37.4
Volatile Acids as Acetic Acid	mg/dry kg	296
Total Kjeldahl-N	"	18,573
NH ₃ -N	"	2,296
Total P	"	17,150
К	"	2,902
Cd	"	4.1
Cr	"	159
Cu	"	441
Pb	"	127
Hg	"	1.12
Mo	"	12.3
As	"	<10.0
Mn	"	510
Ni	"	45.1
Se	"	<8.0
Zn	"	910

TABLE 13: ANALYSIS¹ OF DIGESTED BIOSOLIDS APPLIED TO LAND AT THE MIDLOTHIAN PARK DISTRICT, HOWIE MINAS FIELD, 144 ST. & HOMAN AVE., MIDLOTHIAN, IL, FROM THE STICKNEY WATER RECLAMATION PLANT LASMA DRYING AREA DURING SEPTEMBER 2009

Constituent	Units	Concentration
рН		7.2
Total Solids	%	62.9
Total Volatile Solids	"	41.4
Volatile Acids as Acetic Acid	mg/dry kg	858
Total Kjeldahl-N	"	30,452
NH ₃ -N	"	5,973
Total P	"	22,043
К	"	2,769
Cd	"	4.2
Cr	"	160
Cu	"	451
Pb	"	134
Hg	"	1.21
Mo	"	12.7
As	"	<10.0
Mn	"	541
Ni	"	45.0
Se	"	<8.0
Zn	"	913

TABLE 14: ANALYSIS¹ OF DIGESTED BIOSOLIDS APPLIED TO LAND AT GREENER GARDENS SOD FARM, 9841 W. DRALLE RD., FRANKFORT, IL, FROM THE STICKNEY WATER RECLAMATION PLANT LASMA DRYING AREA DURING SEPTEMBER 2009

Constituent	Units	Concentration
рН		7.2
Total Solids	%	62.9
Total Volatile Solids	"	41.4
Volatile Acids as Acetic Acid	mg/dry kg	858
Total Kjeldahl-N	"	30,452
NH ₃ -N	"	5,973
Total P	"	22,043
Κ	"	2,769
Cd	"	4.2
Cr	"	160
Cu	"	451
Pb	"	134
Hg	"	1.21
Mo	"	12.7
As	"	<10.0
Mn	"	541
Ni	"	45.0
Se	"	<8.0
Zn	"	913